

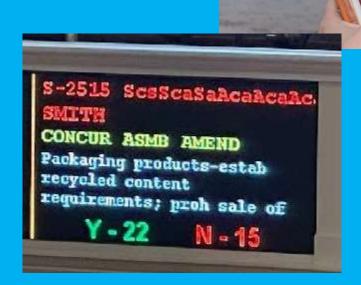
Welcome!

- I. Data in Action: Importance and Use
- II. Release of 2022 Beach Sweeps Report
- III. 2023 Beach Sweeps
- IV. Questions



Data in Action: Importance & Use

- Community Science, Education, Awareness, Consumer Choices, Behavior Change
- Advocacy
 - Federal Legislation
 - State Legislation & Regulations
 - "Single Use Waste Reduction Act"
 - "Recycled Content" Law
 - Packaging or "EPR" bill
 - Local Ordinances





Cumulative numbers since 1985:

- 8,315,027 pieces of debris
- 166,011 volunteers
- 971,622 volunteer hours

2022 Data Highlights

It's in the Numbers:

- 376,969 items collected
- 8,148 volunteers
- 53,869 plastic pieces
- 52,512 plastic bottle caps/lids

Straws, Bags, and Foam Decline

ltem:	Decreased By:	2022	2021
Straws	-39.04%	21,216	34,801
Bags	-37.31%	5,833	9,305
Foam (takeout containers)	-37.84%	657	1,057



"Ocean Offenders" Where Are They Now?





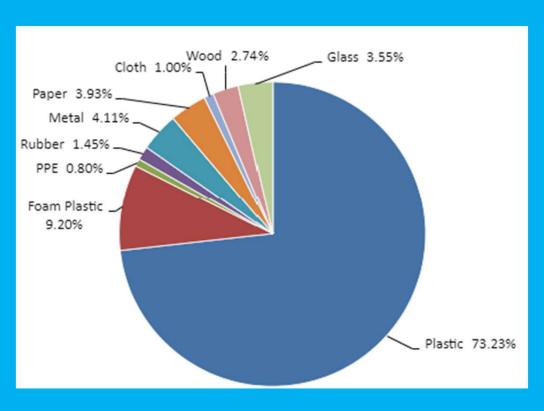


Substantial decreases in new "Ocean Offenders" added in 2021:

Item:	Decreased by:	2022		2021
Dog Waste Bags	-20.52%	1,325	down from	1,667
E-Cigarette Cartridges, etc.	-31.88%	2,511	down from	3,686
Plastic Food Takeout	-16.39%	1,689	down from	2,020
Dental Floss Picks	-16.30%	1,818	down from	2,172
Disposable Wipes	-40.58%	905	down from	1,523
Disposable Face Masks	-39.90%	1,851	down from	3,080
Reusable Face Masks	-52.97%	253	down from	538
Disposable Gloves	-29.39%	925	down from	1,310



2022 Data by Category



- Total plastic, including foam: 82.43%
- Plastic trends over the years:
 - 2021- 82.32%
 - 2019- 83.19%
 - 2018 81.77%



The Dirty Dozen

2022			Change		2021		2019		2018
Rank	Debris Items	2022	in Rank	2021	Rank	2019^	Rank	2018	Rank
1	Plastic Pieces	53,869	1	67,628	2	95,963	1	75,899	1
2	Plastic Bottle Caps/Lids	52,512	•	69,454	1	67,011	2	61,358	2
3	Food, Candy Wrappers/Bags	37,453		58,589	3	50,270	3	40,780	3
4	Cigarette Filters	22,589	1	32,460	5	27,751	5	21,998	6
5	Foam Pieces	21,725	1	26,870	6	25,630	6	24,127	5
6	Straws/Stirrers	21,216	1	34,801	4	35,124	4	36,156	4
7	Other Plastics	11,748		13,580	7	8,602	12	6,489	(13)*
8	Plastic Beverage Bottles	10,051	1	11,394	9	13,908	8	16,358	7
9	Cigar Tips	9,554	1	11,328	10	10,703	9	7,437	11
10	Glass Pieces	9,380	1	9,773	11	15,399	7	14,078	8
11	Plastic Cap Rings	7,520	*	9,072	(13)*	6,859	(14)*	6,466	(14)*
12	Paper Pieces	7,274	•	11,786	8	7,733	(13)*	6,462	(15)*
	Total Dirty Dozen	264,891		356,735		364,953		317,608	
	Percent of Total Debris	70%		69%		74%		70%	
	Number of Volunteers	8,148		10,003		10,724		10,148	





2022 Roster of the Ridiculous















Thanks to our 2022 Sponsors!

Statewide Sponsors:

BANK OF AMERICA

























Site Sponsors:

American Council of Engineering Companies of NJ, Appalachian Mountain Club New York-North Jersey Chapter, Applegate, Art for Sea, Atlantic City Electric, Baine Contracting, Boatsetter, Ciocca Subaru of Pleasantville, Colliers Engineering, DHL Express, Jenkinsons Aquarium & Boardwalk, Janney Montgomery Scott, Manasquan Bank, OceanFirst Foundation, Slalom

True Blue Sponsors



Statewide Sponsors:







County Sponsors:











Calling All Volunteers

Join the Spring Beach Sweeps on Saturday, April 1st from 9 am-12:30 pm at one of over 75 locations throughout the state!





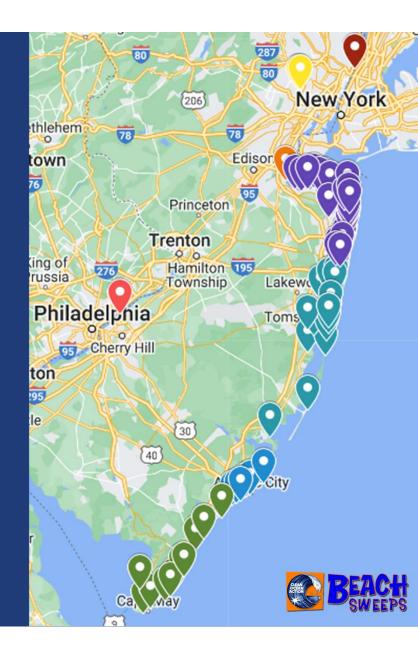




Register online: www.CleanOceanAction.org/aboutbeachsweeps



Special thanks to our towns, captains, and junior captains who make it all possible!









Don't forget: BYOB- Bring Your Own Bucket:

Come prepared with gloves, weather appropriate clothing, and closed-toed shoes

Questions?

Thank you!

Cindy Zipf, Executive Director

Kari Martin, Advocacy Campaign Manager

Kira Cruz, Debris Free Sea Coordinator

Toni Groet, South Jersey Coordinator

Kiana "Kiki" Miranda, Public Relations & Communications

